Extended LF Ferrite Transducer

KeyFeatures

- 98 dB SPL 1W / 1m average sensitivity
- 100 mm (4 in) Interleaved Sandwich Voice coil (ISV)
- 2400 W program power handling
- Fiberglass reinforced cone
- Double Silicon Spider (DSS) for superior excursion control and linearity
- Double Demodulating Rings (DDR) for lower distortion
- Improved heat dissipation via multi-cell air diffractor and multiple backplate vents
- Weather protected cone and plates for outdoor usage
- Ideal for high SPL subwoofer designs

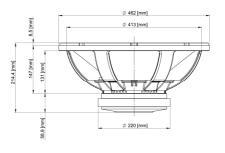
Description

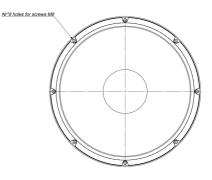
The 18LW2400 is an 18 inch extended low frequency loudspeaker designed for high SPL subwoofer applications in either a reflex, bandpass or horn loaded configuration. Compared to our industry standard 18LW1400, the 18LW2400 provides higher maximum SPL, increased program power handling and lower power compression. For optimum results we recommend amplifiers able to deliver 2400 Watt program power without clipping. Transducer design features include a large displacement suspension system which, in conjunction with a fiberglass reinforced, straight ribbed cone and the Eighteen Sound proprietary Double Silicon Spider (DSS) technology, allows an ultra-linear piston action and provides full mechanical control across the entire working range. The 100 mm (4 in) inside-outside copper voice coil based on Interleaved Sandwich Voice coil (ISV) technology provides high levels of thermal stability and durability. In order to furtherly increase power handling and reduce power compression figure, 18LW2400 uses the same voice coil ventilation technology developed for our flagship 9000 neodymium transducer series. A special low density material air diffractor has been placed into the backplate acting as a cooling system, increasing power handling capability and lowering the power compression figure. As a final result Eighteen Sound engineers obtained almost 1 dB reduction in full power power compression value if compared to 18LW1400, and an increased program power handling value of 2400 Watt. The low distortion and unmatched sound quality of the 18LW2400 has been significantly improved by Double Demodulating Rings (DDR) embedded in the pole piece of the magnetic structure. These have been designed to reduce the intermodulation and harmonic distortion while improving the transient response. 10% reduction in weight have been obtained optimizing the magnetic structure through advanced FEA CAD simulation tools. 18LW2400 is able to perform properly under inclement weather conditions: the exclusive cone treatment improves pulp strength and gives water repellent properties to both sides of the cone. In addition, the special treatment applied to top and back plates of the magnetic structure is far more resistant to the corrosive effects of salts and oxidization.

Models

Model	Code	Information
0221882400	0221882400	8 Ohm
0221842400	0221842400	4 Ohm









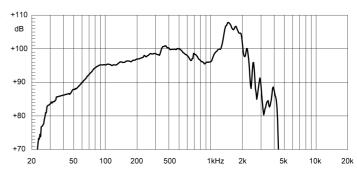
18LW2400

General Specifications

Nominal Diameter	460 mm (18 in)	
Rated Impedance	8 Ohm	
AES Power	1200 W	
Program Power	2400 W	
Peak Power	7000 W	
Sensitivity	98 dB	
Frequency Range	31 - 2500 Hz	
Power Compression @-10dB	0,7 dB	
Power Compression @-3dB	1,5 dB	
Power Compression @Full Power	2,2 dB	
Max Recomm. Frequency	500 Hz	
Recomm. Enclosure Volume	130 ÷ 350 lt. (4,59 ÷ 12,36 cuft)	
Minimum Impedance	6,3 Ohm at 25°C	
Max Peak To Peak Excursion	50 mm (1,97 in)	
Voice Coil Diameter	100 mm (4 in)	
Voice Coil Winding Material	copper	
Suspension	Triple roll, Polycotton	
Cone	Straight ribbed, fiberglass reinforced cellulose	

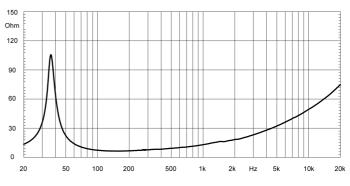


Fs	35 Hz
Re	5 Ohm
Sd	0,1225 sq. mt. (189,88 sq. in.)
Qms	7,2
Qes	0,32
Qts	0,31
Vas	230 lt. (8.12 cuft)
Mms	192 gr. (0,42 lb)
BL	25,6 Tm
Linear Mathematical Xmax	± 9,5 mm (± 0,38 in)
Le (1kHz)	1,35 mH
Ref. Efficiency 1W@1m (half space)	96,7 dB



FREQUENCY RESPONSE CURVE OF 18LW2400 MADE ON 180 LIT. ENCLOSURE TUNED 35HZ IN FREE FIELD (4PI) ENVIRONMENT. ENCLOSURE CLOSES THE REAR OF THE DRIVER. THE THIN LINE REPRESENTS 45 DEG. OFF AXIS FREQUENCY RESPONSE.





Notes

AES power is determined according to AES2-1984 (r2003) standard
Program power rating is measured in 180 lit enclosure tuned 35Hz using a 40 - 400Hz band limited pink noise test signal with 50% duty cycle, applied for 2 hours.
The peak power rating represents the maximum permitted instantaneous peak power level over a maximum period of 10ms which will be withstood by the loudspeaker without damage.
Sensitivity represents the averaged value of acoustic output as measured on the forward central axis of cone, at distance 1m from the baffle panel, when connected to 2,83V sine wave test signal swept between 100Hz and 500Hz with the test specimen mounted in the same enclosure as given for (1) above.
Frequency range is given as the band of frequencies delineated by the lower and upper limits where the output level drops by 10 db below the rated sensitivity in half space environment.
Power compression represents the loss of sensitivity for the specified power, measured from 40-400 Hz, after a 5 min pink noise preconditioning test at the specified power.
Linear Math. Xmax is calculated as (Hvc-Hg/Z + Hg/4 where Hvc is the coil depth and Hg is the gap depth.

Mounting information

462 mm (18,18 in)	
8	
8,5 mm (0,33 in)	
438-440 mm (17,24-17,32 in)	
416 mm (16,38 in)	
422 mm (16,61 in)	
214,4 mm (8,44 in)	
24.5 mm (0.96 in)	
11,9 kg (26,18 lb)	
13,5 kg (29,7 lb)	
482 x 482 x 257 mm (19 x 19 x 10,1 in)	

